
### **INTEGRATED®**

is an established OEM manufacturer of API Monogrammed Pressure Control Equipment and Spare Parts that meets or exceed industry Requirements. All products are designed, engineered, manufactured, and validated as per latest edition of API 6A, 16A, 20E & ASME Standards & Specifications.



OEM SPHERICAL ANNULAR
ISA™ BOP CATALOG

The INTEGRATED ISA™ Spherical Annular Forged BOP is a compact design with only five major parts. Rugged reliable sealing capability that make it ideal for Snubbing (stripping) application.



INTEGRATED® is an API licensed Original Equipment Manufacturer (OEM) of Pressure and Flow Control Equipment for the Global Workover, Snubbing, Drilling, Rental and Production sectors of the Oil and Gas Industry




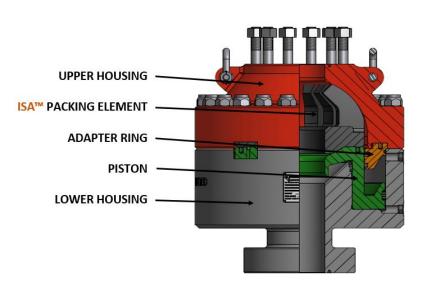
*Page* 2 *of 13* 

OEM | API 6A | API 16A | API 20E | DNV ISO 9001:2008 | ASME U | CRN | DNV ISO 9001-2015-AQ-USA-ANAB | 2021

# INTEGRATED OEM API 16A MONOGRAMMED TYPE ISA™ SPHERICAL ANNULAR BLOWOUT PREVENTER

The Integrated Model ISA™ Spherical Annular Type Blowout Preventer is a hydraulic operated device designed for well pressure control during workover and drilling operations. Simplistic design, ease of maintenance and field proven reliability ... Integrated's ISA™ Packing Element can close on almost any shape or size tubing, casing, drill pipe, drill collars, tool joints, wireline, and coiled tubing in the well bore or completely seal off (CSO) of the open bore. It is ideal for stripping tubing, pipe, and wireline.





#### **PRODUCT SPECIFICATIONS**

- Designed and manufactured to ISO 13533 (API 16A) for Drill-through equipment
- API 16A Monogramed Latest Edition
- Designed as standard to ISO 15156-1 (NACE MR-0175) for use in hydrogen sulfide environments (H2S)
- Material: Fully Forged AISI 4130, 75k
- Temperature Class: T-20 | 250
- Non-Metallic Seal Temperature Rating: BGB
- Standard Packing Element Temperature (T20): 40°F to 180°F
- Quality Level: PR1
- > Xylan coated internals for operational performance and corrosion control
- > Pressure Rating: 2,000 to 5,000
- Standard operation pressure of 1500 psi
- > Ring Grooves are standard carbon steel. Other option is 625 Inconel Inlay.
- Standard connection configuration: Studded Top x Flanged Bottom.

The Integrated ISA™ Spherical Annular BOP can be operated with any normal hydraulic units having a separate pressure regulator valve for the annular blowout preventer and sufficient accumulator volume

Page 3 of 13

OEM | API 6A | API 16A | API 20E | DNV ISO 9001:2008 | ASME U | CRN | DNV ISO 9001-2015-AQ-USA-ANAB | 2021

# INTEGRATED OEM API 16A MONOGRAMMED TYPE ISA™ SPHERICAL ANNULAR BLOWOUT PREVENTER

#### PRODUCT FEATURES AND BENEFITS

- > Spherical Blowout Preventer consist of just five major components: Upper Housing, Lower Housing, Adapter Ring, Piston and Packing Element. The units come with bolted cover.
- Requires only two hydraulic connections (Open and Close)
- ➤ Integrated ISA™ Spherical Annular are approximately 15-20% shorter which is a major advance when space is limited.
- > Wear Bands are utilized on moving parts to reduce metal to metal contact which will prolong the annular life
- > ISA Sealing (Packing) Elements are designed with steel segments to assist in placement of the rubber during closing operations. Packing Element can be replaced without contaminating hydraulic operating system.

Integrated's API Certified – Licensed OEM plants provide state-of-the-art manufacturing of our Engineered-Designed Pressure Control Equipment and Elastomeric Products. Integrated - JD Edwards ERP system integrates our global manufacturing and distribution facilities.



















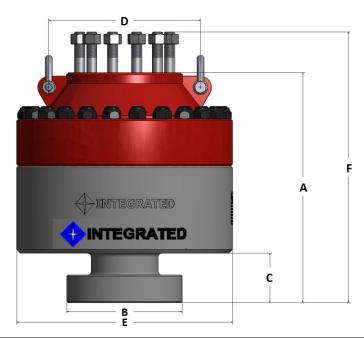


Page 4 of 13

OEM | API 6A | API 16A | API 20E | DNV ISO 9001:2008 | ASME U | CRN | DNV ISO 9001-2015-AQ-USA-ANAB | 2021

# INTEGRATED OEM API 16A MONOGRAMMED TYPE ISA™ SPHERICAL ANNULAR BLOWOUT PREVENTER

### ISA™ BOP GENERAL DIMENSIONS AND WEIGHTS



Size   Pressure	Annular Part No.	A (in)	B (in)	C (in)	D (in)	E (in)	F (in)	Weight (lbs)
7-1/16" x 3k	70-0703-00000	29.70	15.00	5.40	20.39	29.00	33.80	2990
7-1/16" x 5k	72-251-200	30.87	15.50	6.62	20.39	29.00	36.37	3042
7-1/16" x 5k (10k Btm Flg)	70-0705-00069	32.20	18.88	7.87	20.42	29.00	37.70	3155
9" x 3k	72-301-200	32.53	18.50	5.81	25.90	35.50	37.50	4622
11" x 3k	95-05110320100	33.18	21.50	6.37	26.74	40.00	38.80	4288
11" x 5k	95-05110520100	42.26	23.00	9.13	29.26	44.75	50.00	8956
11" x 5K (10k Btm Flg)	95-1105-00000	43.13	25.75	10.01	29.26	44.75	50.88	9254
13-5/8" x 3k	95-1303-00000	43.80	24.00	6.95	34.64	50.00	49.10	12487
13-5/8" x 5k	95-06130520100	45.28	26.50	8.41	34.64	50.00	51.53	12805
13-5/8" x 5k (10k Btm Flg)	95-1305-00000	48.00	30.25	11.12	34.54	50.00	54.25	13318
21-1/4" x 2k	95-2102-00012	46.57	32.00	7.69	39.24	49.00	52.41	10619

### ISA™ SPHERICAL ANNULAR BOP OPERATING DATA AND FLUID REQUIREMENT

BORE SIZE (in) PRESSURE RATING (psi)	MAXIMUM OPERATING PRESSURE OPEN or CLOSE (psi)	RECOMMENDED OPERATING PRESSURE OPEN or CLOSE (psi)	VOLUME OF FLUID TO OPEN (US gal)	VOLUME OF FLUID TO CLOSE (US gal)
7-1/16" x 3K	1500	1500	3.21	4.57
7-1/16" x 5K	1500	1500	3.21	4.57
7-1/16" x 5k (10k Flg)	1500	1500	3.21	4.57
9" x 3k	1500	1500	5.03	7.23
11" x 3k	1500	1500	6.78	11.00
11" x 5k	1500	1500	14.59	18.67
11" x 5k (10k Flg)	1500	1500	14.59	18.67
13-5/8" x 3k	1500	1500	17.41	23.58
13-5/8" x 5k	1500	1500	17.41	23.58
13-5/8" x 5k (10k Flg)	1500	1500	17.41	23.58
21-1/4" x 2k	1500	1500	16.92	32.59

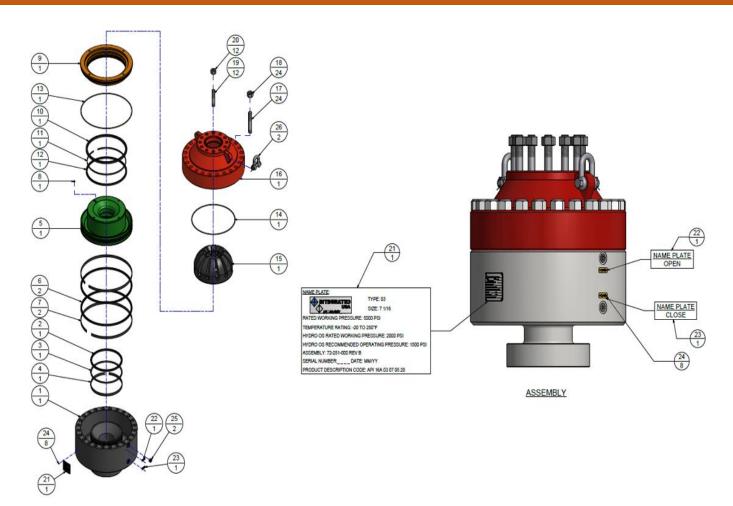
# ISATM SPHERICAL ANNULAR BOP

Page 5 of 13

OEM | API 6A | API 16A | API 20E | DNV ISO 9001:2008 | ASME U | CRN | DNV ISO 9001-2015-AQ-USA-ANAB | 2021

# INTEGRATED OEM API 16A MONOGRAMMED TYPE **ISA™** SPHERICAL ANNULAR BLOWOUT PREVENTER

### ISA™ SPHERICAL ANNULAR BOP COMPONENT BREAKDOWN - STANDARD



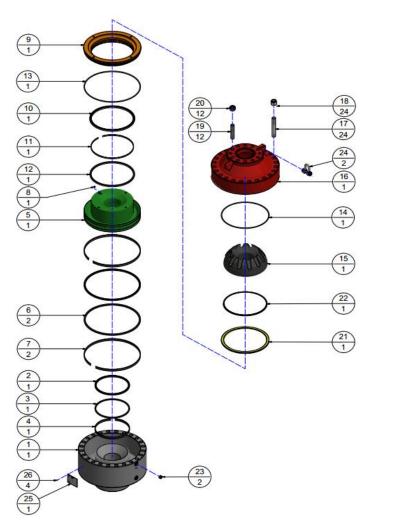
	ISA™ SPHERICAL ANNULAR PARTS LIST – STANDARD							
ITEM	QTY	DESCRIPTION		ITEM	QTY	DESCRIPTION		
1	1	Lower Housing (ASTM A487 GR4D)		14	1	Top OD Adapter Seal		
2	1	Upper ID Piston Seal		15	1	Integrated ISA™ Spherical Packing Unit		
3	1	Lower ID Piston Seal		16	1	Upper Housing (ASTM A487 GR 4D)		
4	1	Lower Housing Wear Band		17	24	Tap Ends, Pad Stud (SA 193 GR B7)		
5	1	Piston (ASTM A487 GR4D)		18	24	Heavy Hex Nut (SA 194 GR 2H)		
6	2	OD Piston Seal		19	16	Tap Ends, Pad Stud (SA 193 GR B7)		
7	2	Piston Wear Band		20	16	Heavy Hex Nut (SA 194 GR 2H)		
8	1	Pipe Plug, Socket Head ¼ NPT		21	1	Name Plate BOP (Data) SS 304		
9	1	Adapter Ring (ASTM A487 GR4D)		22	1	Name Plate BOP (Open) SS 304		
10	1	Upper ID Adapter Seal		23	1	Name Plate BOP (Close) SS 304		
11	1	Adapter Ring Wear Band		24	8	Rivet (0.125 x 20 Ling (Aluminum)		
12	1	Lower ID Adapter Seal		25	2	Pipe Plug, Socket Head – 1.0" NPT		
13	1	OD Adapter Seal		26	2	Bolt Type Chain Shackle		

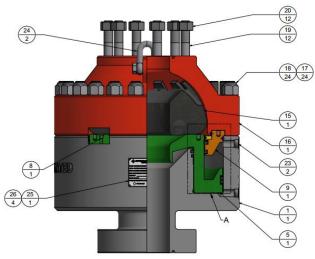
Page 6 of 13

OEM | API 6A | API 16A | API 20E | DNV ISO 9001:2008 | ASME U | CRN | DNV ISO 9001-2015-AQ-USA-ANAB | 2021

# INTEGRATED OEM API 16A MONOGRAMMED TYPE **ISA™** SPHERICAL ANNULAR BLOWOUT PREVENTER

### ISA™ SPHERICAL ANNULAR BOP COMPONENT BREAKDOWN - I-FILTER SEAL







	ISA™ SPHERICAL ANNULAR PARTS LIST — I-FILTER							
ITEM	QTY	DESCRIPTION		ITEM	QTY	DESCRIPTION		
1	1	Lower Housing (ASTM A487 GR4D)		14	1	Top OD Adapter Seal		
2	1	Upper ID Piston Seal		15	1	Integrated ISA™ Spherical Packing Unit		
3	1	Lower ID Piston Seal		16	1	Upper Housing (ASTM A487 GR 4D)		
4	1	Lower Housing Wear Band		17	24	Tap Ends, Pad Stud (SA 193 GR B7)		
5	1	Piston (ASTM A487 GR4D)		18	24	Heavy Hex Nut (SA 194 GR 2H)		
6	2	OD Piston Seal		19	12	Tap Ends, Pad Stud (SA 193 GR B7)		
7	2	Piston Wear Band		20	12	Heavy Hex Nut (SA 194 GR 2H)		
8	1	Pipe Plug, Socket Head ¼ NPT		21	1	Holder I-Filter		
9	1	Adapter Ring (ASTM A487 GR4D)		22	1	I-Filter Seal		
10	1	Upper ID Adapter Seal		23	2	Pipe Plug, Socket Head		
11	1	Adapter Ring Wear Band		24	2	Bolt Type Chain Shackle		
12	1	Lower ID Adapter Seal		25	1	Name Plate BOP (Data)		
13	1	OD Adapter Seal		26	4	Nail Fasy-Drive		

## ISATM SPHERICAL ANNULAR BOP

Page 7 of 13

 $OEM \mid API \; 6A \mid API \; 16A \mid API \; 20E \mid DNV \; ISO \; 9001; \\ 2008 \mid ASME \; U \mid CRN \mid DNV \; ISO \; 9001-2015-AQ-USA-ANAB \mid 2021 \mid ASME \; U \mid CRN \mid DNV \; ISO \; 9001-2015-AQ-USA-ANAB \mid 2021 \mid ASME \; U \mid CRN \mid DNV \; ISO \; 9001-2015-AQ-USA-ANAB \mid 2021 \mid ASME \; U \mid CRN \mid DNV \; ISO \; 9001-2015-AQ-USA-ANAB \mid 2021 \mid ASME \; U \mid CRN \mid DNV \; ISO \; 9001-2015-AQ-USA-ANAB \mid 2021 \mid ASME \; U \mid CRN \mid DNV \; ISO \; 9001-2015-AQ-USA-ANAB \mid 2021 \mid ASME \; U \mid CRN \mid DNV \; ISO \; 9001-2015-AQ-USA-ANAB \mid 2021 \mid ASME \; U \mid CRN \mid DNV \; ISO \; 9001-2015-AQ-USA-ANAB \mid 2021 \mid ASME \; U \mid CRN \mid DNV \; ISO \; 9001-2015-AQ-USA-ANAB \mid 2021 \mid ASME \; U \mid CRN \mid DNV \; ISO \; 9001-2015-AQ-USA-ANAB \mid 2021 \mid ASME \; U \mid CRN \mid DNV \; ISO \; 9001-2015-AQ-USA-ANAB \mid 2021 \mid ASME \; U \mid CRN \mid DNV \; ISO \; 9001-2015-AQ-USA-ANAB \mid 2021 \mid ASME \; U \mid CRN \mid DNV \; ISO \; 9001-2015-AQ-USA-ANAB \mid 2021 \mid ASME \; U \mid CRN \mid DNV \; ISO \; 9001-2015-AQ-USA-ANAB \mid 2021 \mid ASME \; U \mid CRN \mid DNV \; ISO \; 9001-2015-AQ-USA-ANAB \mid 2021 \mid ASME \; U \mid CRN \mid DNV \; ISO \; 9001-2015-AQ-USA-ANAB \mid 2021 \mid ASME \; U \mid CRN \mid DNV \; ISO \; 9001-2015-AQ-USA-ANAB \mid 2021 \mid ASME \; U \mid CRN \mid DNV \; ISO \; 9001-2015-AQ-USA-ANAB \mid 2021 \mid ASME \; U \mid CRN \mid DNV \; ISO \; 9001-2015-AQ-USA-ANAB \mid 2021 \mid ASME \; U \mid CRN \mid DNV \; ISO \; 9001-2015-AQ-USA-ANAB \mid 2021 \mid ASME \; U \mid CRN \mid DNV \; ISO \; 9001-2015-AQ-USA-ANAB \mid 2021 \mid ASME \; U \mid A$ 

# INTEGRATED OEM API 16A MONOGRAMMED TYPE ISA™ SPHERICAL ANNULAR BLOWOUT PREVENTER

### ISA™ SPHERICAL ANNULAR BOP PART NUMBER | SUB-COMPONENT PART NUMBER

ВОР	BOP SIZE					
PRESSURE RATING	7-1/16"	9"	11"	13-5/8"	21-1/4"	
5,000 psi (10k Btm Flg)	70-0705-00069	Yes	95-1105-00000	95-1305-00000	-	
5,000 psi	70-0705-00013	72-501-200	95-05110520100	95-06130520100	-	
3,000 psi	95-0703-00000	72-301-200	95-05110320100	95-1303-00000	-	
2,000 psi	-	-	-	-	95-2102-00012	

Component Part Description COMPLETE BOP P/N	7-1/16" - 3000 psi Rating Studded Top 3k (R45) Flanged Bottom – 3k (R45) 95-0703-00000	7-1/16" - 5000 psi Rating Studded Top 5k (R46) Flanged Bottom – 5k (R46) 72-251-200	7-1/16" - 5000 psi Rating Studded Top 5k (R46) Flanged Bottom – 5k (R46) 70-0705-00013 (I-FILTER)			
ISA™ SPHERICAL ANNULAR SUB-COMPONENT PART NUMBERS						
Upper Housing	95-0703-00001	72-250-202	72-250-202			
Lower Housing	95-0703-00002	72-250-201	72-250-201			
Adaptor Ring	72-250-204	72-250-204	95-0705-00014			
Piston	72-250-203	72-250-203	72-250-203			

Component Part Description	7-1/16" - 5000 psi Rating Studded Top 5k (R45) Flanged Bottom – <mark>10k</mark> (BX156)	9" - 3000 psi Rating Studded Top 3k (R49) Flanged Bottom – 3k (R49)	11" - 3000 psi Rating Studded Top 3k (R53) Flanged Bottom – 3k (R53)				
COMPLETE BOP P/N 70-0705-00069 72-301-200		95-05110320100					
	ISA™ SPHERICAL ANNULAR SUB-COMPONENT PART NUMBERS						
Upper Housing	72-250-202	72-300-002	95-05110320110				
Lower Housing	70-0705-00071	72-300-001	95-05110320120				
Adaptor Ring	72-250-201	72-300-004	95-05110320140				
Piston	72-250-203	72-300-003	95-05110320130				

Component Part Description	11" - 5000 psi Rating Studded Top 5k (R54) Flanged Bottom – 5k (R54)	tudded Top 5k (R54) Studded Top 5k (R54)					
COMPLETE BOP P/N 95-05110520100 95-1105-00000		95-1303-00000					
	ISA™ SPHERICAL ANNULAR SUB-COMPONENT PART NUMBERS						
Upper Housing	95-05110520110	95-05110520110	95-1303-00001				
Lower Housing	95-05110520120	95-1105-00001	95-1303-00002				
Adaptor Ring	95-05110520140	95-05110520140	95-06130520140				
Piston	95-05110520130	95-05110520130	95-06130520140				

Component Part Description	13-5/8"- 5000 psi Rating Studded Top 5k (BX160) Flanged Bottom – 5k (BX160)	13-5/8" - 5000 psi Rating Studded Top 5k (BX160) Flanged Bottom – <mark>10k</mark> (BX159)	21-1/4" - 2000 psi Rating Studded Top 2k (R73) Flanged Bottom – 2k (R73)				
COMPLETE BOP P/N 95-06130520100 95-1305-00000		95-2102-00012					
	ISA™ SPHERICAL ANNULAR SUB-COMPONENT PART NUMBERS						
Upper Housing	95-06130520110	95-06130520110	95-2102-00006				
Lower Housing	95-06130520120	95-1305-00001	95-2102-00013				
Adaptor Ring	95-06130520140	95-06130520140	95-2102-00001				
Piston	95-06130520130	95-06130520130	95-2102-00017				

Page 8 of 13

 $OEM \mid API \; 6A \mid API \; 16A \mid API \; 20E \mid DNV \; ISO \; 9001; \\ 2008 \mid ASME \; U \mid CRN \mid DNV \; ISO \; 9001-2015-AQ-USA-ANAB \mid 2021 \mid ASME \; U \mid CRN \mid DNV \; ISO \; 9001-2015-AQ-USA-ANAB \mid 2021 \mid ASME \; U \mid CRN \mid DNV \; ISO \; 9001-2015-AQ-USA-ANAB \mid 2021 \mid ASME \; U \mid CRN \mid DNV \; ISO \; 9001-2015-AQ-USA-ANAB \mid 2021 \mid ASME \; U \mid CRN \mid DNV \; ISO \; 9001-2015-AQ-USA-ANAB \mid 2021 \mid ASME \; U \mid CRN \mid DNV \; ISO \; 9001-2015-AQ-USA-ANAB \mid 2021 \mid ASME \; U \mid CRN \mid DNV \; ISO \; 9001-2015-AQ-USA-ANAB \mid 2021 \mid ASME \; U \mid CRN \mid DNV \; ISO \; 9001-2015-AQ-USA-ANAB \mid 2021 \mid ASME \; U \mid CRN \mid DNV \; ISO \; 9001-2015-AQ-USA-ANAB \mid 2021 \mid ASME \; U \mid CRN \mid DNV \; ISO \; 9001-2015-AQ-USA-ANAB \mid 2021 \mid ASME \; U \mid CRN \mid DNV \; ISO \; 9001-2015-AQ-USA-ANAB \mid 2021 \mid ASME \; U \mid CRN \mid DNV \; ISO \; 9001-2015-AQ-USA-ANAB \mid 2021 \mid ASME \; U \mid CRN \mid DNV \; ISO \; 9001-2015-AQ-USA-ANAB \mid 2021 \mid ASME \; U \mid CRN \mid DNV \; ISO \; 9001-2015-AQ-USA-ANAB \mid 2021 \mid ASME \; U \mid CRN \mid DNV \; ISO \; 9001-2015-AQ-USA-ANAB \mid 2021 \mid ASME \; U \mid CRN \mid DNV \; ISO \; 9001-2015-AQ-USA-ANAB \mid 2021 \mid ASME \; U \mid CRN \mid DNV \; ISO \; 9001-2015-AQ-USA-ANAB \mid 2021 \mid ASME \; U \mid CRN \mid DNV \; ISO \; 9001-2015-AQ-USA-ANAB \mid 2021 \mid ASME \; U \mid CRN \mid DNV \; ISO \; 9001-2015-AQ-USA-ANAB \mid 2021 \mid ASME \; U \mid CRN \mid DNV \; ISO \; 9001-2015-AQ-USA-ANAB \mid 2021 \mid ASME \; U \mid CRN \mid DNV \; ISO \; 9001-2015-AQ-USA-ANAB \mid 2021 \mid ASME \; U \mid A$ 

# INTEGRATED OEM API 16A MONOGRAMMED TYPE **ISA™** SPHERICAL ANNULAR BLOWOUT PREVENTER

### ISA™ SPHERICAL ANNULAR SEAL KIT PART BREAKDOWN

Seal Description	7-1/16" – 3   5k	9" – 3k	11" – 3k	11" – 5k
COMPLETE SEAL KIT - CARDED PART NUMBER	82-221-55079-WB	82-221-55077-WB	82-221-55075-WB	82-221-55030-WB
	ISA™ SPHERICAL AN	<b>INULAR SEAL KIT INDIVI</b>	DUAL PARTS	
Adapter ID 0-Ring	82-221-30405	82-221-31109	95-05110320182	95-05110520181
Adapter OD O-Ring	82-221-30408	82-221-30784	95-05110320181	95-05110520176
Lip Seal Adapter Ring ID Upper	82-221-31104	82-221-31145	95-05110320176	95-05110520178
*Wear Band – Adapter Ring	95-05110520172	95-05110520172	95-05110520172	95-05110520172
Lip Seal Adapter ring ID Lower	82-221-31002	82-221-31037	95-05110320177	95-05110520177
Lip Seal Piston OD	82-221-30780	82-221-31012	95-05110320175	95-05110520175
*Wear Band - Piston	95-05110520172	95-05110520172	95-05110520172	95-05110520172
Seal Piston ID Upper	82-221-31105	82-221-31110	95-05110320173	95-05110520173
Seal Piston ID Lower	82-221-31000	82-221-31002	95-05110320174	95-05110520174
*Wear Band - Lower Housing	95-05110520180	95-05110520180	95-05110520180	95-05110520180
Piston Skirt Seal	Not Required	Not Required	Not Required	Not Required

Seal Description	13-5/8" – 3   5k	21-1/4" – 2k
COMPLETE SEAL KIT - CARDED PART NUMBER	82-221-55070-WB	82-221-55067-WB
ISA™ SPHERICAL AN	<b>NULAR SEAL KIT INDIV</b>	IDUAL PARTS
Adapter ID 0-Ring	95-06130520176	30-000020
Adapter OD O-Ring	95-06130520181	30-000027
Lip Seal Adapter Ring ID Upper	95-06130520178	30-000026
*Wear Band – Adapter Ring	95-05110520172	95-05110520172
Lip Seal Adapter ring ID Lower	95-06130520177	30-000024
Lip Seal Piston OD	95-06130520175	30-000019
*Wear Band - Piston	95-05110520172	95-05110520172
Seal Piston ID Upper	95-06130520173	30-000022
Seal Piston ID Lower	95-06130520174	30-000023
*Wear Band - Lower Housing	95-05110520180	95-05110520180
Piston Skirt Seal	Not Required	95-05110520180

<sup>\*</sup>Wear Bands: Cut to length




Page 9 of 13

OEM | API 6A | API 16A | API 20E | DNV ISO 9001:2008 | ASME U | CRN | DNV ISO 9001-2015-AQ-USA-ANAB | 2021

# INTEGRATED OEM API 16A MONOGRAMMED TYPE ISA™ SPHERICAL ANNULAR BLOWOUT PREVENTER

### ISA™ SPHERICAL ANNULAR PACKING ELEMENTS



Packing Element Size	Pressure Rating	Element Material	Product Code	Weight Per Unit			
		NR (Natural Rubber) – Snubbing	82-221-735-01				
7-1/16" (180 mm)	3k 5k	NBR (Nitrile Buna-N Rubber)	82-221-735-02	125 lbs   57 kg			
		HNBR (Hydrogenated Nitrile)	82-221-735-03				
		NR (Natural Rubber)	82-221-903-01				
9" (229 mm)	3k	NBR (Nitrile Buna-N Rubber)	82-221-903-02	260 lbs   118 kg			
		HNBR (Hydrogenated Nitrile)	82-221-903-03				
	3k	NR (Natural Rubber)	82-221-113-01				
11" (279 mm)		NBR (Nitrile Buna-N Rubber)	82-221-113-02	360 lbs   163 kg			
		HNBR (Hydrogenated Nitrile)	82-221-113-03				
		NR (Natural Rubber)	82-221-115-01				
11" (279 mm)	5k	NBR (Nitrile Buna-N Rubber)	82-221-115-02	463 lbs   210 kg			
		HNBR (Hydrogenated Nitrile)	82-221-115-03				
		NR (Natural Rubber)	82-221-135-01				
13-5/8" (346 mm)	3k 5k	NBR (Nitrile Buna-N Rubber)	82-221-135-02	649 lbs   294 kg			
		HNBR (Hydrogenated Nitrile)	82-221-135-03				
21-1/4" (540 mm)	2k	NR (Natural Rubber)	82-221-212-01	045 lbc   420 kg			
21-1/4 (340 111111)	2k	NBR (Nitrile Buna-N Rubber)	82-221-212-02	945 lbs   429 kg			



Page 10 of 13

OEM | API 6A | API 16A | API 20E | DNV ISO 9001:2008 | ASME U | CRN | DNV ISO 9001-2015-AQ-USA-ANAB | 2021

# INTEGRATED OEM API 16A MONOGRAMMED TYPE **ISA™** SPHERICAL ANNULAR BLOWOUT PREVENTER

### ISA™ SPHERICAL ANNULAR BOP PACKING ELEMENT MATERIAL:

#### POLYISOPRENE (ASTM D1418 Designation - NR):

• Natural Rubber features high tensile strength, high resilience, high abrasion and high tear resistance properties, with a good friction surface and excellent adhesion to metals. Until the invention of synthetic elastomers in the 1930's, Natural Rubber was the only polymer available for O-ring manufacture. Natural Rubber features good resistance to organic acids and alcohols, with moderate resistance to aldehydes.

#### ACRYLONITRILE BUTADIENE POLYMER (ASTM D1418 Designation - NBR)

• Nitrile rubber (NBR) is the general term for acrylonitrile butadiene copolymer. The acrylonitrile content of nitrile sealing compounds varies considerably (18% to 50%) and influences the physical properties of the finished material. The higher the acrylonitrile content, the better the resistance to oil and fuel. At the same time, elasticity and resistance to compression set is adversely affected. In view of these opposing realities, a compromise is often drawn, and a medium acrylonitrile content selected. NBR has good mechanical properties when compared with other elastomers and high wear resistance. NBR is not resistant to weathering and ozone.

#### HYDROGENATED ACRYLONITRILE BUTANDIENE POLYMER (ASTM D1418 Designation – HNBR)

HNBR is widely used in oil industry and maintains excellent resistance to motor oils, sour gas, amine/oil mixtures, oxidized fuels, and
lubricating oils. HNBR is resistant to mineral oil-based hydraulic fluids, animal and vegetable fats, diesel fuel, ozone, sour gas, dilute acids
and bases. It also resists new bio-oils (biological oils). It is suitable for high dynamic loads and has a good abrasion resistance.

#### **ELASTOMER MATERIAL COMPATIBILITY GUIDE:**

Application	Natural Rubber (NR)	Nitrile (NBR)	Hydrogenated Nitrile (HNBR)
Intermittent Service - Temperature (°F) – Static Condition	- 65 to 180	- 40 to 250	Over 3000
Continuous Service - Temperature (°F)	140	200	40 - 90
Tensile Strength (Psi)	Over 3000	Over 2000	Excellent
Hardness (Shore A)	30 - 90	40 - 90	Good
Adhesion to metals	Excellent	Excellent	Good
Adhesion to fabrics	Excellent	Good	Excellent
Tear Resistance	Good	Fair	Good
Abrasion Resistance	Excellent	Good	Good
Compression Set	Excellent	Good	Good
Resilience - Hot	Excellent	Fair	Good
Resilience - Cold	Excellent	Fair	Good
Dielectric Strength	Excellent	Poor	Excellent
Electrical Insulation	Good to Excellent	Poor	Good
Impermeability to Gases	Good	Excellent	Good
Acid Resistance - Dilute	Fair to Good	Good	Excellent
Acid Resistance - Concentrated	Fair to Good	Good	Excellent
Solvent Resistance – Aliphatic Hydrocarbons	Poor	Excellent	Excellent
Solvent Resistance – Aromatic Hydrocarbons	Poor	Good	Good
Solvent Resistance – Oxygenated	Poor	Poor	Excellent
Solvent Resistance – Lacquer	Poor	Fair	Excellent
Solvent Resistance – Lubricating Oils	Poor	Good	Good
Resistance – Oil & Gas	Poor	Excellent	Excellent
Resistance – Water Absorption	Good	Good	Excellent
Resistance - Oxidation	Good	Good	Fair
Resistance - Ozone	Poor	Poor	Fair
Resistance – H2S	Poor	Poor	Excellent
Resistance – CO2	Poor	Poor	Excellent
Resistance – Sunlight Aging	Poor	Poor	Good
Resistance – Heat Aging	Fair	Good	Good
Resistance – Low Temperature	Good	Fair	Good
Resistance - Flame	Poor	Poor	Over 3000
Resistance – Chlorinated Hydrocarbons	Poor	Fair	40 - 90



Page 11 of 13

OEM | API 6A | API 16A | API 20E | DNV ISO 9001:2008 | ASME U | CRN | DNV ISO 9001-2015-AQ-USA-ANAB | 2021

# INTEGRATED OEM API 16A MONOGRAMMED TYPE ISA™ SPHERICAL ANNULAR BLOWOUT PREVENTER

#### **ELASTOMER STORAGE AND AGE CONTROL GUIDELINES**

The following outlines the proper storage of elastomeric products to achieve maximum acceptable condition and their storage shelf life as defined in Table A & B. ISO 2230:2002 provides guidelines for the storage and for determining the shelf life of vulcanized rubber products.

#### **TEMPERATURE:**

- The optimum temperature for the storage of rubber products is between 50°F (10°C) and 80°F (27°C). Higher temperatures cause a gradual hardening of the rubber and accelerate the deterioration of rubber products, so sources of heat in storage rooms should be arranged such that the temperature of stored items never exceeds 100°F (38°C).
- Elastomers parts undergo several kinds of change when they are exposed to low temperatures. In temperatures of -20°F (-20°C), the rubber becomes brittle and will shatter when dropped or handled roughly. Some changes occur immediately, others after prolonged exposure. All are reversible; the rubber regains its original properties when it is returned to 65°F (18°C) or room temperature.

#### **HUMIDITY:**

> All elastomer products shall be stored in moisture proof bags, if not the relative humidity level shall be less than 65%. Condensation should not be allowed to occur.

#### LIGHT:

All elastomeric products must be protected from Ultraviolet radiation (either indoor lighting and/or sunlight). Polyethylene (PE) bags stored in large cardboard containers and polyethylene lined craft bags offer good protection against light. Integrated elastomer recommends 4 mil minimum thickness, opaque, polyethylene plastic wrap and/or sealed as far as practical.

#### OZONE (O3) AND OXYGEN (O2):

Integrated parts must be stored in airtight containers to protect them from circulating air. Or else this will cause cracks, which can be formed in many different elastomers (Natural rubber, polybutadiene, Styrene-butadiene rubber and NBR) by ozone attack and causes a breaking of the carbon backbone polymer chain into smaller chains. This weakens the rubber by lowering its molecular weight, and cracks start to grow in the regions affected.

#### **DEFORMATION:**

All elastomeric products should be stored in a relaxed state, free from tension, compression, or other deformation since these may lead to cracking or change of shape. Packing element should not be stored on pegs as this may cause severe deterioration.

#### **EXPOSURE TO CHEMICALS:**

> Chemical degradation can change polymers properties due to a chemical reaction such as breaking its double bonds (rubber more brittle followed by crack) or swelling of rubber. This can reduce product's overall functional life. So, all elastomer products shall not come in contact with any chemicals unless these materials are by design an integral part of the component or Integrated Elastomer's packaging.

#### STRUCTURAL DAMAGE TO PRODUCT:

- > Permanent deformations (folds, wrinkles or flattening areas)
- Mechanical damage (cuts, cracks, worn or dissolved areas)
- Changes to the surface (stiffening, softness, stickiness, discoloration or dirtiness

The variations in size, composition and function of the rubber parts prevent defining a precise shelf life. Large rubber parts might suffer the same amount of deterioration as small parts and still be usable, whereas small parts become useless and should be thrown away. Both Natural and Synthetic rubber parts are susceptible to deterioration from various solvents such as oilfield liquid hydrocarbons, which causes swelling or shrinkage. In the final analysis, ownership judgement determines whether a rubber part should be used. If there is doubt, replace the part.

Page 12 of 13

OEM | API 6A | API 16A | API 20E | DNV ISO 9001:2008 | ASME U | CRN | DNV ISO 9001-2015-AQ-USA-ANAB | 2021

# INTEGRATED OEM API 16A MONOGRAMMED TYPE ISA™ SPHERICAL ANNULAR BLOWOUT PREVENTER

#### TABLE A: STORAGE CONDITIONS FOR RUBBER AND ELASTOMERIC PRODUCTS

Storage Parameter	Recommended Storage	Minimum Acceptable	Unacceptable Storage
Temperature	Less than 80°F (27°C)	Less than 120°F (49°C)	Greater than 120°F (49°C)
Light	Complete Darkness	Indirect Light	Direct Light
Stress	Separate Packages	Sacks of Loose Parts	Pinched, Stretched, Creased
Environment	Clean Dry Air	Humid Air	Oil, Grease and / or Water
Oxygen and Ozone	Sealed Package	Open Air	Near Electric Motors / Arcs

#### TABLE B: RUBBER AND ELASTOMERIC PRODUCTS STORAGE LIFE LIMITS

Type of Components	Type of Elastomer	Maximum Total Storage Life
Annular BOP Packing Elements	Nitrile (NBR)	6 Years
Annular BOP Packing Elements	Natural Rubber (NR)	6 Years
Annular BOP Packing Elements	Hydrogenated Nitrile (HSN & XHSN)	7 Years
BOP Ram Block Elements	Nitrile (NBR and XNBR)	6 Years
BOP Ram Block Elements	Hydrogenated Nitrile (HSN & XHSN)	7 Years
Annular BOP Square Seals, Lip Seals, Headers	Nitrile (NBR)	5 Years
Annular BOP O-Ring Cross Sections	Nitrile (NBR)	5 Years
BOP Ram Block Top and Lateral Seals	Nitrile (NBR and XNBR)	5 Years
BOP Ram Block Top and Lateral Seals	Hydrogenated Nitrile (HSN & XHSN)	6 Years
Ram BOP Bonnet Seals	Nitrile (NBR and XNBR)	5 Years
Ram BOP Bonnet Seals	Hydrogenated Nitrile (HSN & XHSN)	6 Years
Polypack, Wipers, etc.	Polyurethanes and combinations with Nitriles (NBR, HSN and U)	6 Years
Drill Stem Valve Seals (Packing and Molded Lip Seals	Nitrile (NBR)	6 Years
Pulsation Dampeners, PD	Fluoropolymers (FKM)	10 Years
Pulsation Dampeners, PD	Other Elastomeric Materials	6 Years
Pipe Wipers	Natural Rubber (NR)	5 Years
Seal Kits, Annular & Ram BOPs	Nitrile (NBR)	5 Years
Stripper Rubbers & Red Wipers	Natural Rubber (NR) and Neoprene (CR)	5 Years
Bladders & Diaphragms	Natural Rubber (NR)	5 Years
Bladders & Diaphragms	Hydrogenated Nitrile (HSN)	6 Years

Maximum Total Storage life specified in Table B is applicable only if minimum acceptable storage conditions are maintained as per Table A.

#### REFERENCED DOCUMENTS

API 6A – 20<sup>TH</sup> Edition | API 16A – 4<sup>th</sup> Edition | ISO 2230:2002

### **ELASTOMER PACKAGING CODE SYSTEM (as per API 16A Latest Edition)**

Example of Product Code on Elastomer Packing: AA BBBB CCCC DDDD EEE FFF

Table 42 (API 16A Edition 4) – Code System for Non-Metallic Sealing Materials

CODE	DESCRIPTION	
AA	Compound hardness (durometer)	
BBBB	Elastomer Compound Marking Code (see Table 43 and ASTM D 1418)	
CCCC	Date of manufacture (see 8.4.2.5)	
DDDD	Lot / Serial number (in accordance with manufacturer's specifications)	
EEE	Temperature class (see Table 4)	
FFF	Date of expiration	



GLOBAL DISTRIBUTION OF INTEGRATED MANUFACTURED PRESSURE CONTROL EQUIPMENT & ELASTOMERS

USA | Canada | Mexico | Colombia | Dubai | Singapore | Australia | Bahrain

## **INTEGRATED®**

### **GLOBAL HEADQUARTERS**

5701 Brittmoore Road, Houston, Texas 77041 USA

Contact: 713-785-7075 | Fax: 713-785-7099 | Email: sales@integratedwww.com | Website: integratedwww.com

## INTEGRATED ELASTOMERS® USA

#### OEM ELASTOMER MANUFACTURING PLANT

31811 Industrial Park Drive, Pinehurst, Texas 77362 USA

## INTEGRATED EQUIPMENT® WEST TEXAS USA

#### **DISTRIBUTION FACILITY**

13020 Hwy 191 – Suite H, Midland, Texas 79707 USA

## INTEGRATED EQUIPMENT® LIMITED

### OEM EQUIPMENT MANUFACTURING PLANT

Pune-Nagar Highway, Kondhapuri, Pune 412209

❖ Australia ARLF (Authorized Repair License Facility) & Distribution

Well Control Solutions (WCS)

24 Enterprise Street, Richlands, QLD 4077

Contact: +61-7-3375-4388 | Email: sales@well-control.com.au



❖ Canada ARLF (Authorized Repair License Facility) & Distribution Red Deer Well Control (RDWC)

6670 – 53rd Avenue, Unit #B, Edmonton, Alberta T6B 3H8 Contact: +780-466-3149 | Email: aspalding@rdwc.com

